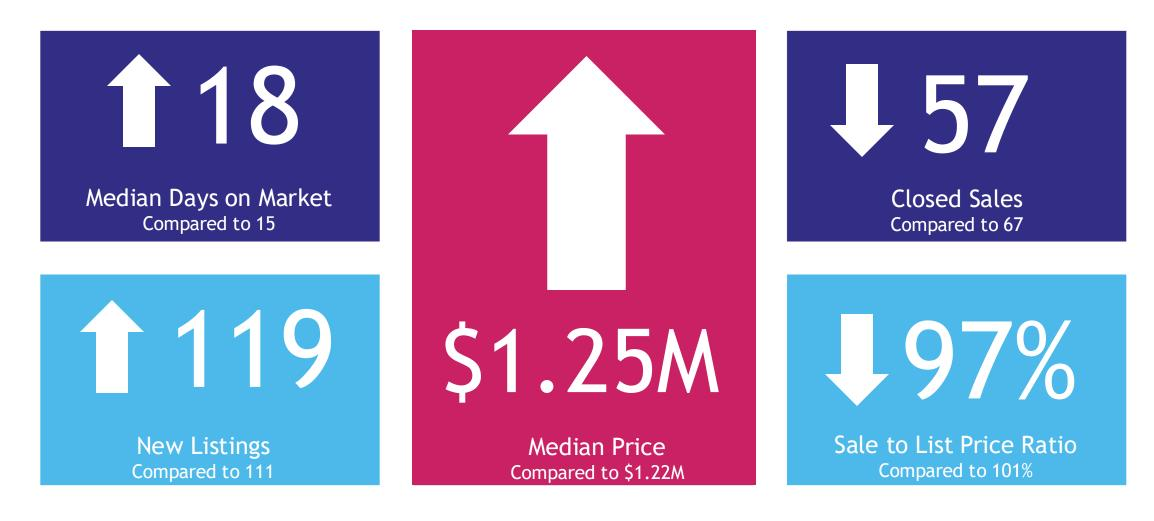
Santa Cruz County

Real Estate Market Minute March 2025



Santa Cruz County – Single Family Market 2025 v. 2024





Santa Cruz County – Common Interest Market 2025 v. 2024







February 2025 Market Trends

Aculist provides real estate content for your sales and marketing needs.

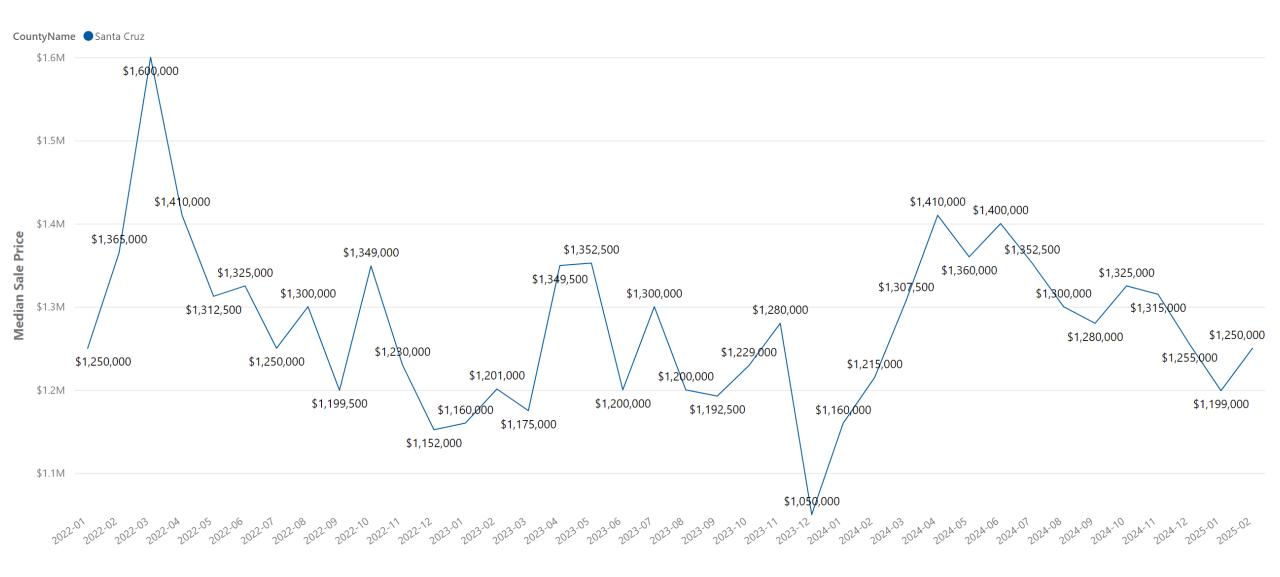
Market Trends – February 2025 in Santa Cruz County



Data reliable but not guaranteed. MLSListings/Aculist cannot provide advice or make forward-looking statements about the real estate market.



Santa Cruz County - Median Sale Price





Santa Cruz County - Increased Median Price

| City | Median Sale Price | Median Sale Price Last Year | % Median Sale Price Change |
|---------------|-------------------|-----------------------------|----------------------------|
| Freedom | \$750,000 | \$0 | N/A |
| Mount Hermon | \$310,000 | \$0 | N/A |
| Ben Lomond | \$1,057,000 | \$773,500 | 37% |
| Santa Cruz | \$1,482,500 | \$1,250,000 | 19% |
| Soquel | \$1,565,000 | \$1,365,000 | 15% |
| Watsonville | \$810,000 | \$727,000 | 11% |
| Aptos | \$1,586,500 | \$1,442,500 | 10% |
| Boulder Creek | \$642,500 | \$585,000 | 10% |

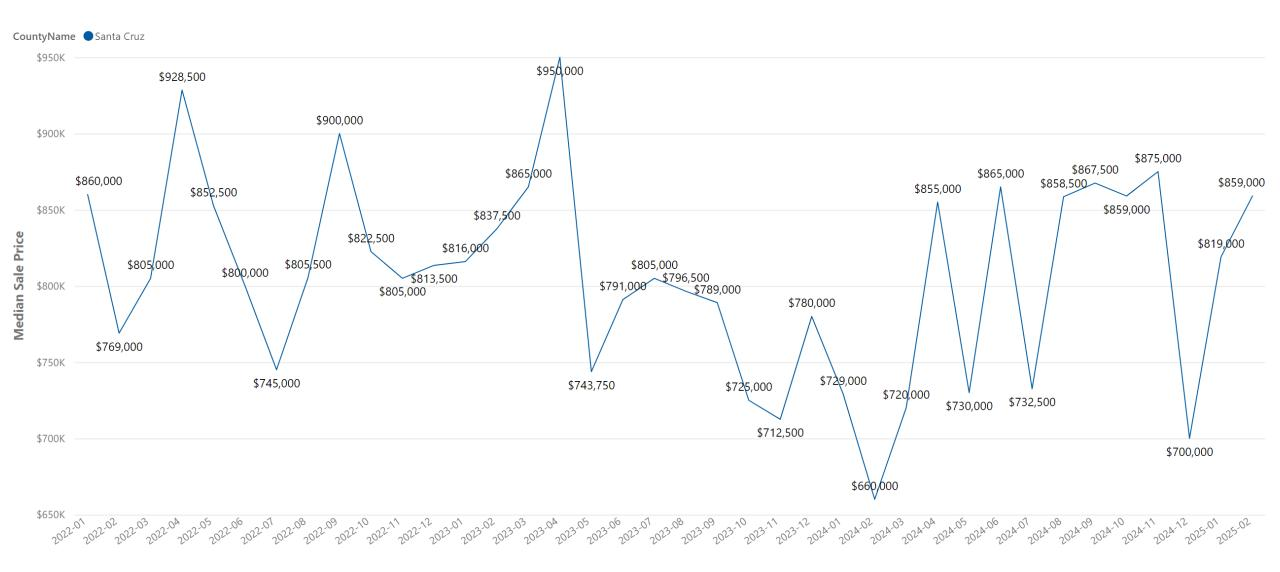


Santa Cruz County - Decreased Median Price

| City | Median Sale Price | Median Sale Price Last Year | % Median Sale Price Change |
|---------------|-------------------|-----------------------------|----------------------------|
| Los Gatos | \$1,146,000 | \$1,675,000 | -32% |
| Felton | \$812,000 | \$940,000 | -14% |
| Scotts Valley | \$1,315,000 | \$1,464,500 | -10% |



Santa Cruz County - Median Sale Price





Santa Cruz County - Increased Median Price

| City | Median Sale Price | Median Sale Price Last Year | % Median Sale Price Change |
|---------------|-------------------|-----------------------------|----------------------------|
| Aptos | \$1,125,000 | \$695,250 | 62% |
| Santa Cruz | \$1,000,000 | \$694,500 | 44% |
| Watsonville | \$742,500 | \$618,500 | 20% |
| Boulder Creek | \$550,000 | \$499,000 | 10% |
| Soquel | \$830,000 | \$765,000 | 8% |



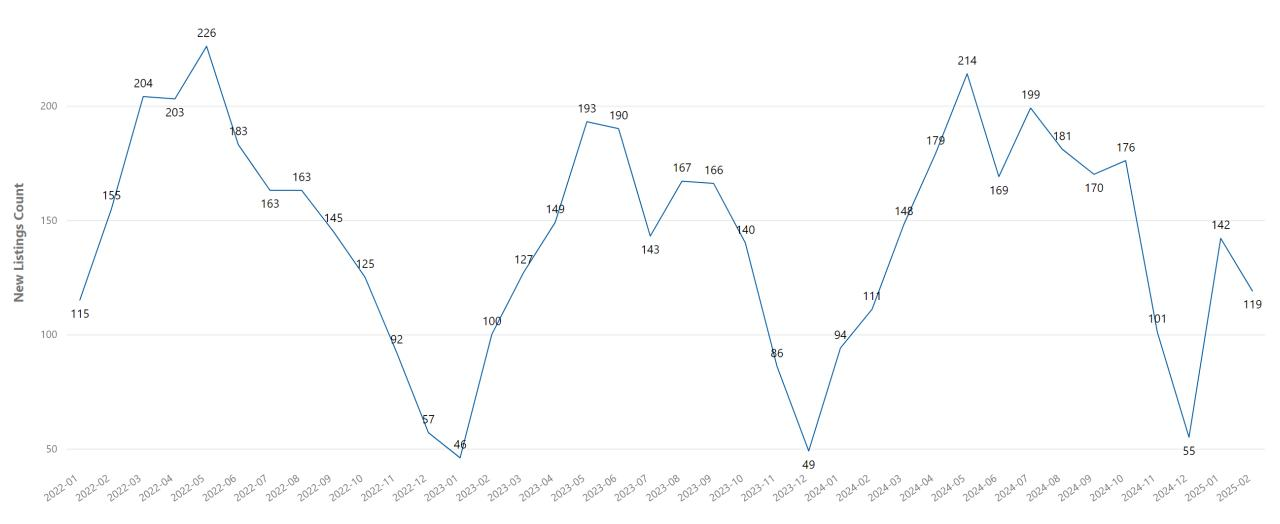
Santa Cruz County - Decreased Median Price

| City | Median Sale Price | Median Sale Price Last Year | % Median Sale Price Change |
|---------------|-------------------|-----------------------------|----------------------------|
| Freedom | \$0 | \$527,500 | -100% |
| Scotts Valley | \$710,000 | \$868,500 | -18% |
| Capitola | \$890,000 | \$1,067,500 | -17% |



Santa Cruz County - New Listings

CountyName Santa Cruz





Data as of 3/6/2025 Aculist@2025

Santa Cruz County - Increased New Listings

| City | New Listings This Year | New Listings Last Year | % New Listings Change |
|----------------|------------------------|------------------------|-----------------------|
| La Selva Beach | 4 | 0 | N/A |
| Ben Lomond | 4 | 1 | 300% |
| Soquel | 8 | 5 | 60% |
| Aptos | 20 | 14 | 43% |
| Los Gatos | 8 | 6 | 33% |
| Santa Cruz | 38 | 34 | 12% |
| Watsonville | 12 | 11 | 9% |
| Capitola | 4 | 4 | 0% |

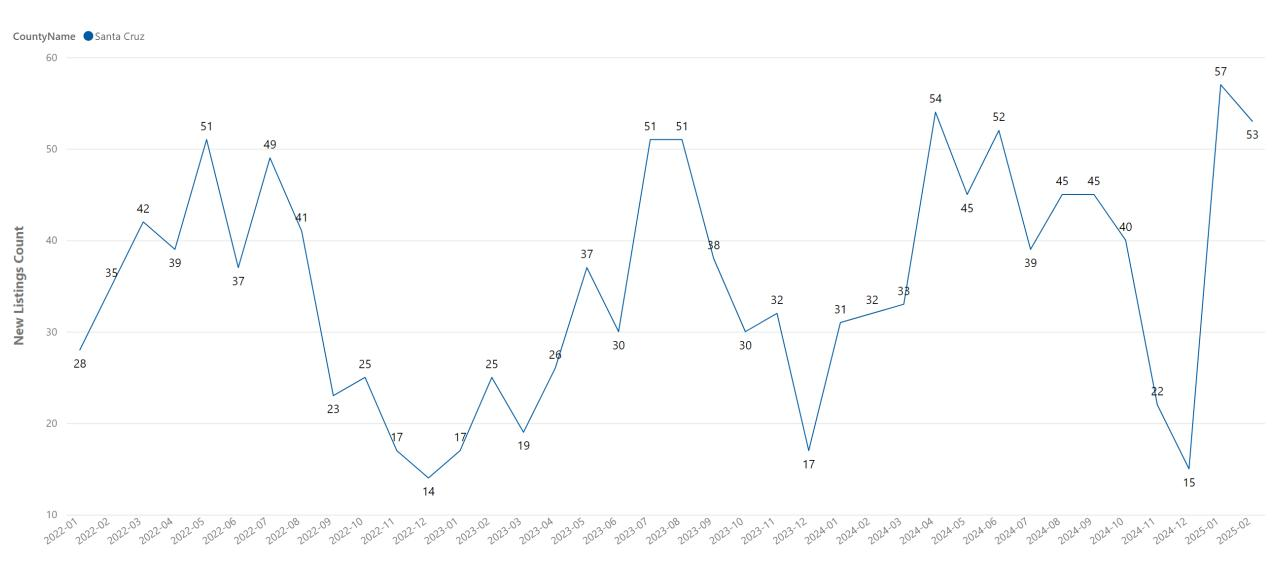


Santa Cruz County - Decreased New Listings

| City | New Listings This Year | New Listings Last Year | % New Listings Change |
|---------------|------------------------|------------------------|-----------------------|
| Felton | 4 | 8 | -50% |
| Boulder Creek | 9 | 13 | -31% |
| Scotts Valley | 8 | 10 | -20% |



Santa Cruz County - New Listings





Santa Cruz County - Increased New Listings

| City | New Listings This Year | New Listings Last Year | % New Listings Change |
|---------------|------------------------|------------------------|-----------------------|
| Soquel | 4 | 1 | 300% |
| Scotts Valley | 8 | 3 | 167% |
| Santa Cruz | 18 | 7 | 157% |
| Capitola | 6 | 5 | 20% |
| Aptos | 11 | 10 | 10% |
| Watsonville | 6 | 6 | 0% |

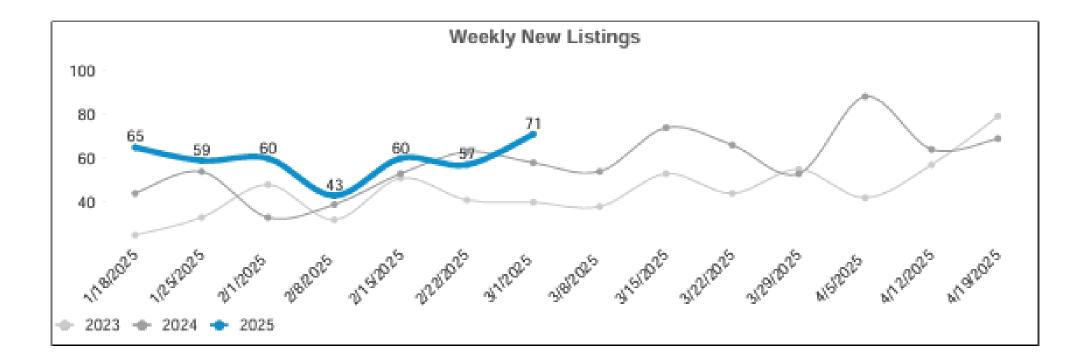


Santa Cruz County - Decreased New Listings

| City | New Listings This Year | New Listings Last Year | % New Listings Change |
|------|------------------------|------------------------|-----------------------|
| | | | |



Santa Cruz County – New Listings Week Ending 3/1/2025





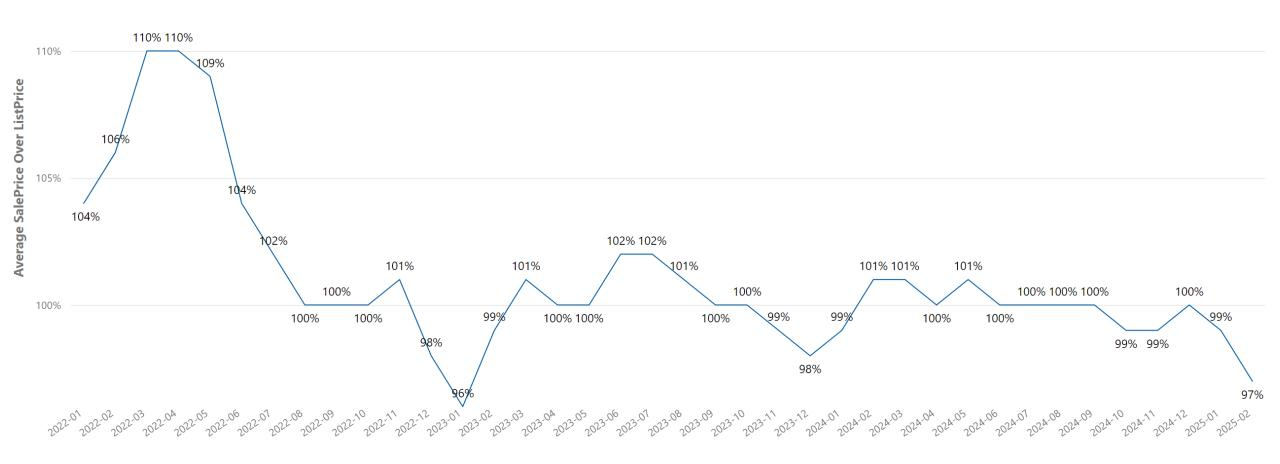
Data as of 3/3/2025

*Data for All Classes 2023-2025

Aculist © 2025

Santa Cruz County - Average Sale Price Over List Price

CountyName Santa Cruz





Santa Cruz County - Increased Sale To List Price

| City | Sale Over List Price | Sale Over List Price Last Year | % Sale Over List Price Change |
|--------------|----------------------|--------------------------------|-------------------------------|
| Freedom | 107% | 0% | N/A |
| Mount Hermon | 79% | 0% | N/A |
| Ben Lomond | 104% | 93% | 12% |
| Los Gatos | 100% | 97% | 3% |
| Soquel | 98% | 96% | 2% |
| Felton | 100% | 99% | 1% |



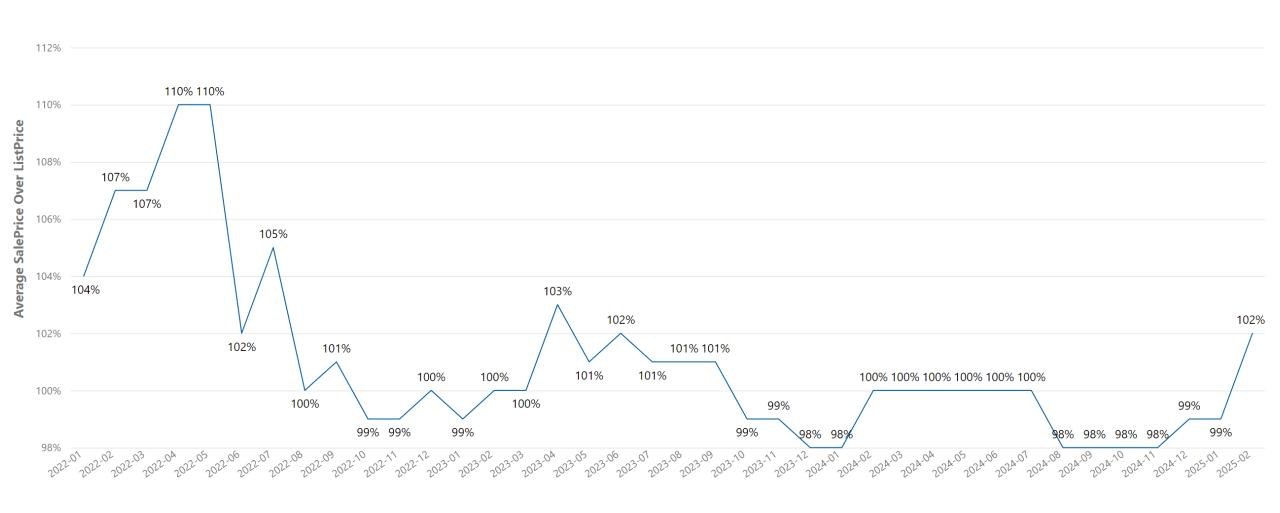
Santa Cruz County - Decreased Sale To List Price

| City | Sale Over List Price | Sale Over List Price Last Year | % Sale Over List Price Change |
|---------------|----------------------|--------------------------------|-------------------------------|
| Boulder Creek | 89% | 101% | -12% |
| Scotts Valley | 97% | 103% | -6% |
| Santa Cruz | 98% | 104% | -6% |
| Aptos | 98% | 102% | -4% |
| Watsonville | 97% | 98% | -1% |



Santa Cruz County - Average Sale Price Over List Price







Santa Cruz County - Increased Sale To List Price

| City | Sale Over List Price | Sale Over List Price Last Year | % Sale Over List Price Change |
|---------------|----------------------|--------------------------------|-------------------------------|
| Boulder Creek | 157% | 100% | 57% |
| Santa Cruz | 118% | 100% | 18% |
| Scotts Valley | 102% | 99% | 3% |
| Aptos | 99% | 98% | 1% |
| Soquel | 100% | 100% | 0% |



Santa Cruz County - Decreased Sale To List Price

| City | Sale Over List Price | Sale Over List Price Last Year | % Sale Over List Price Change |
|-------------|----------------------|--------------------------------|-------------------------------|
| Capitola | 102% | 107% | -5% |
| Watsonville | 98% | 100% | -2% |



Thank You

